



Quick closing oil drain valve, type QDV 15

Technical leaflet

antoss

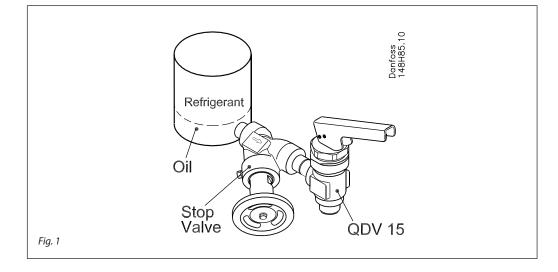
Quick closing oil drain valve, type QDV 15

Introduction



QDV is a quick closing oil drain valve, designed particularly for draining oil from systems containing refrigerant (ammonia) under pressure. The valve will close immediately on release of the handle, thus protecting user and environment against unnecessary refrigerant leaks. The valve should as a rule be installed as illustrated in fig. 2. In order to prevent hydraulic pressure building up between the stop valve and the QDV an integral relief device is included as part of the cone arrangement, which will open at approx. 25 bar g (363 psig).

QDV is designed to meet the safety demands specified by national and international authorities within industrial refrigeration.



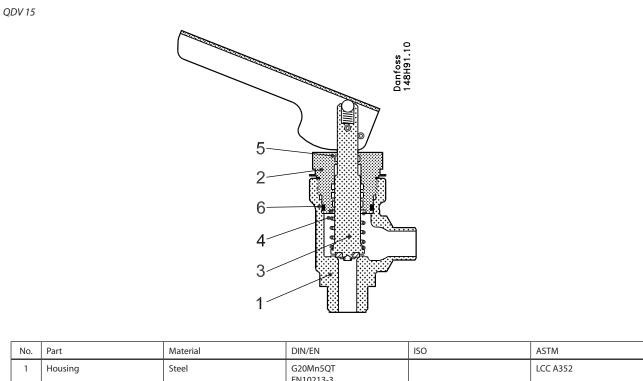
Features

- QDV is generaly used with R717 (ammonia) but the valve is also applicable to all other common non flammable refrigerants and non corrosive gases/liquids dependent on sealing material compatibility
- Meets the safety demands within industrial refrigeration
- Handle can be positioned 360°
- Built-in integral relief device opening over 25 bar g (proventing hydraulic pressure building up between stop valve and QDV).
- Max. operating pressure: 40 bar g (580 psi g).
- Temperature range: -50/+150°C (-58/+302°F).
- Classification: To get an updated list of certification on the products please contact your local Danfoss Sales Company.

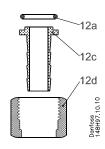
	Quick closing oil drain valve, type QDV 15	Dant
Design	Connections Available with the following connections: Inlet: Welding DIN (2448) ½ in. FPT ¾ in. FPT Outlet: G ¾ in. pipe thread (ISO 228/1) ½ in. FPT ¾ in. FPT Optional extras for outlet: - Welding nipple DIN (2448) - Hose connection Other types of connection are available on request.	<i>Installation</i> For further information refer to installation instruction for QDV.
Technical data	 Refrigerants QDV is generally used with R717 (ammonia) but the valve is also applicable to all other common non flammable refrigerants and non corrosive gases/liquids dependent on sealing material compatibility. For further information please see installation instruction for QDV. Flammable hydrocarbons are not recommended, for further information please contact your local Danfoss Sales Company. 	 Temperature range -50/+150°C (-58/+302°F). Pressure The valve is designed for: Maximum operating pressure of 40 bar g (580 psi g)

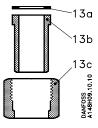
Danfoss

Material specification



1	Housing	Steel	G20Mn5QT EN10213-3		LCC A352
2	Bonnet	Stainless steel X110CrNi	S189 17440	Type 17 683/13	AISI 303
3	Spindle/Cone	Stainless steel X110CrNi	S189 17440	Type 17 683/13	AISI 303
4	Spring	Steel	11SMn30	Type 2	Grade 1213
5	Wear ring		EN10087	R683/9	A29
6	O-ring	Cloroprene			





Hose connection for outlet

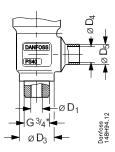
No.	Part	Material	
12a	O-rings	Cloroprene (Neoprene)	
12c	Stub for hose	Steel	
12d	Union nut	Steel	

Welding nipple connection for outlet

No.	Part	Material
13a	Al-packing	Aluminium
13b	Welding nipple	Steel
13c	Union nut	Steel

Danfoss

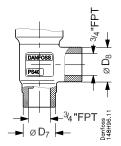
Connections



		ØD ₁	ØD ₃	ØD ₄	ØD ₅
	mm	12	36.5	16.7	21.3
QDV 15 DIN 15	in.	0.47	1.44	0.66	0.84

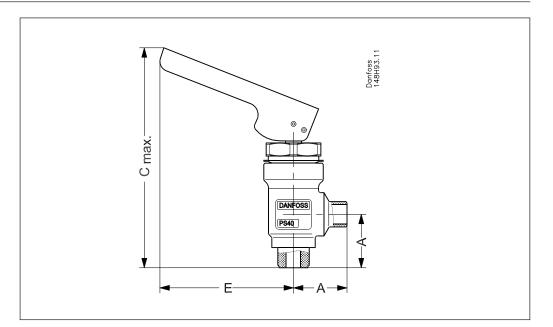
	ø D 8
→ ↓ ↓ ↓ ↓ 2"FPT	anfoss 48H95.11 -
→ ØD7 ┥	148 148

		ØD ₇	ØD ₈
ODV 15 1/ " EPT	mm	34	36.5
QDV 15 ½" FPT	in.	1.34	1.44



		ØD ₇	ØD ₈
	mm	34	36.5
QDV 15 ¾" FPT	in.	1.34	1.44

Dimensions



Valve size		А	C _{max}	E
QDV 15	mm	45	185	109
	in.	1.77	7.28	4.29

<u>Danfvis</u>

Quick closing oil drain valve, type QDV 15

Ordering

How to order The table below is used to identify the valve required.

Туре	Inlet	Outlet	Code no.
QDV 15 DN 15	DN 15	G ¾ in.	148H3272
QDV 15 ½ in. FPT	½ in. FPT	½ in. FPT	148H3273
QDV 15 ³ / ₄ in. FPT	¾ in. FPT	¾ in. FPT	148H3274
Fittings for hose connection			2469+065
Fittings for welding connection			2469+066

Important!

Where products need to be certified according to specific certification societies or where higher pressures are required, the relevant information should be included at the time of order.

Danfoss

Danfoss

Danfoss can accept no responsibility for possible errors in catalogues, brochures and other printed material. Danfoss reserves the right to alter its products without notice. This also applies to products already on order provided that such alterations can be made without subsequential changes being necessary in specifications already agreed. All trademarks in this material are property of the respective companies. Danfoss and the Danfoss logotype are trademarks of Danfoss A/S. All rights reserved.