

Thermostatic Valve

BVTS




Technical brochure

Thermostatic Valve, BVTS

Introduction

The Thermostatic Valve BVTS is designed for protection of boilers and fire stoves. It prevents overheating by discharging water from heat generator, condensing coil or heat exchanger. The BVTS valve is used also to prevent backburning in the fuel store of biomass boilers by flooding the fuel in case of excessive temperature.

The BVTS is self-acting, i.e. it operates without supply of auxiliary energy such as electricity or compressed air.



Features

- Needs no power supply self acting
- · Opens on rising sensor temperature
- Can be mounted on cold water inlet or hot water outlet of the boiler
- Can be mounted in any position
- Brass and other wetted materials suitable for drinking water
- Integrated sensor and valve body to eliminate risk of setting change
- Double sensor to ensure fail-safe operation
- Capillary tube protected against kinking by steel sheath
- · Space saving compact design

Approvals

CE marked according to PED 97/23/EC, category IV, safety equipment,

forged brass

stainless steel

brass

copper

EN 14597 (DIN 3440)

Materials

Valve body and other

metal parts:
Spring:
Sensor:

Capillary tube:

Sensor pocket: O-rings and gaskets: Activating button: brass EPDM, NBR ABS

Technical data

Media Water

Maximum Working Pressure

10 bar

Ambient temperature

0 to 125 °C

Media temperature

5 to 110°C

Opening temperature

95°C (fixed)

Hysteresis

6°C

Flow capacity

2.4 m³/h at min. 1 bar flow pressure

Connection size

G ¾ pipe thread ISO 228

Length of capillary tube

1.3 m or 4 m

Ordering

Connection	Opening temperature	kv value	Capillary tube length	Code no.
ISO228		$(m^3/h \text{ at } \Delta p = 1 \text{ bar and }$		
	[°C]	sensor temp. 110 °C)	[m]	
G 3/4	95 (fixed)	2.4	1.3	003N3300
G ¾	95 (fixed)	2.4	4.0	003N3301

2 IC.PD.500.E1.02-520B3273 ©Danfoss A/S, RA-MC, mr , 06-2009

Technical brochure

Thermostatic Valve, BVTS

Design and function

The Thermostatic Valve type BVTS is actuated by temperature increase.

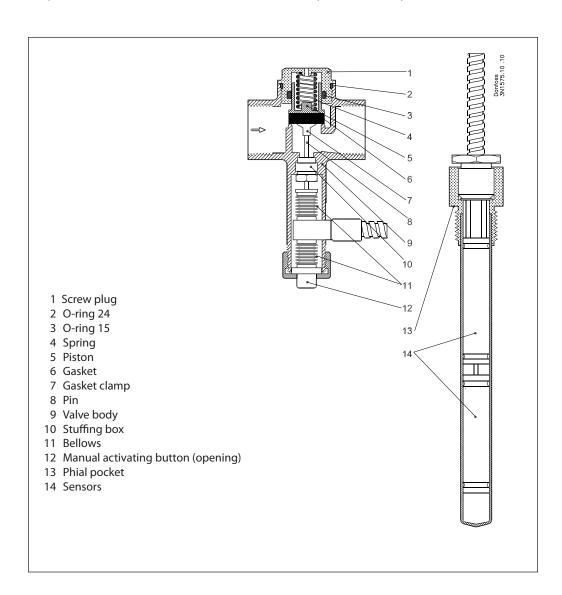
The valve consists of two integrated elements:

- spring loaded valve
- hermetically sealed thermostatic element with bellows, sensor and charge inside

The valve is adjusted to open at sensor temperature of 95°C.

This setting is fixed and cannot be changed by user.

When the temperature around sensor increases the charge inside the sensor heats up building up the pressure. This pressure is transferred to the valve via the capillary tube and bellows. At sensor temperature of 95°C the pressure in bellows becomes greater than the spring load so the pin lifts up and the valve opens.



Fail-Safe function

Fail-safe function is ensured by two separate and independent sensing elements. Each of them has its own sensor and bellows. If one of the sensing elements fails the other is still able to open the valve.

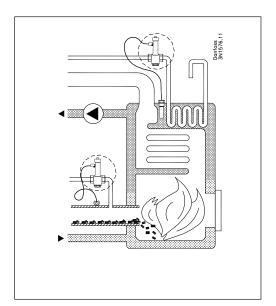
Manual button

The BVTS valve is fitted with activating button which enables to manually open the flow on the valve.

©Danfoss A/S, RA-MC, mr , 06-2009 IC.PD.500.E1.02-520B3273 3



Applications



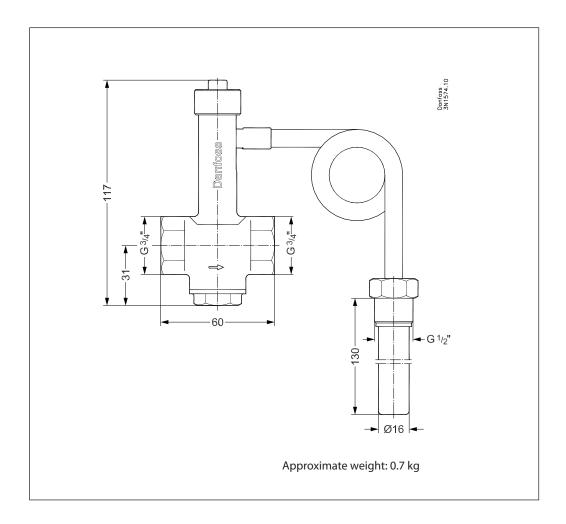
Overheating protection:

If the water temperature rises, the valve will open and let cold water through the heat exchanger system; thus quickly and efficiently lowering the temperature.

Back-burning protection:

If the temperature in the fuel feed system rises above 95 °C, the valve will dispense a sufficient amount of water to extinguish fire.

Dimensions



Danfoss can accept no responsibility for possible errors in catalogues, brochures and other printed material. Danfoss reserves the right to alter its products without notice. This also applies to products already on order provided that such alterations can be made without subsequential changes being necessary in specifications already agreed.

All trademarks in this material are property of the respective companies. Danfoss and the Danfoss logotype are trademarks of Danfoss A/S. All rights reserved.